



No.10, Gong 10th Rd., Dajia Distr., Taichung City 437, Taiwan

T +886 4 26811215

www.takumi.com.tw

F +886 4 26822803 sales-os@takumi.com.tw











HMX630-01-EN-202207

The new high-speed, high productivity horizontal machining center

HMX 630

#### 02 Product Preview

#### **Basic Information**

- 03 Basic Structure
- 05 Body Structure
- 07 Spindle
- 09 Feed Axes
- 11 Automatic Tool Change
- 13 APC & Pallet

#### **Machine Information**

- 17 User Convenience
- 19 Diagrams
- 21 Machine Specification

# CONTENTS



#### **High rigidity one-piece bed**

HMX series are designed with one-piece bed structure with dual wall design on X-axis column and stepped traveling column.



#### **High speed**

Best-in-class rapid traverse rate of 50m/min provides maximum productivity.




#### **Excellent extendibility**

Superior pallets extension and diverse tool changer provide user with maximized productivity and rapid installation.



# **HMX** Series

The HMX series exceeds all of your expectations as it provides high speed, high performance and maximum productivity.



# **Basic Structure**



#### One-piece bed structure

High rigidity one-piece bed providing excellent stability. With stepped-guide bed structure, travel stability is increased by column weight optimization.

03

#### High speed, stable axis structure


The HMX series are equipped with roller type LM guideway providing fast acceleration and high precision ballscrews.



#### **APC** system and pallet

The HMX series provides flexibility with 6 pallet APC as option. Servo driven APC guarantees fast and precise pallet change.

02



#### **Superior thermal stability**

High precision is achieved by ceramic ball bearings. Heat shielding and oil cooler system is designed for minimize thermal impact.

04



#### **ATC and magazine**

2.5 second tool change time (T-T) is realized by servo motors. 60 tools are provided as standard, in addition to various options.

# **HMX** Series



50/50/50

m/min Rapid traverse (X/Y/X-axis)

630 x 630


**mm** Table size

1050/900/1020

**mm** Travel (X/Y/Z-axis)

0.7G/1.0G/0.9G

Feed axis acceleration/deceleration (X/Y/Z-axis)



HMX Series
Body Structure



# Optimal body structure design is the foundation of machining perfection

#### High rigidity one-piece bed

Integrated bed frame ensures high rigidity and excellent vibration absorption compare with separate structure providing excellent surface finishes.





#### **Stepped-guide bed structure**


With the support of step structure design, high stability is guaranteed while accelerating and decelerating.

#### **Dual-wall machine column**

Structure of the machine column is dual-wall and symmetrical designed to eliminate thermal deformation. It maintains geometrical precision during prolonged operation.








#### High precision ceramic ball bearing

Higher bearing stiffness, reduced thermal expansion and lower vibration excitation allows maximum machining accuracy.



#### **Spindle cooling system**

Spindle temperature is constantly controlled by oil chiller which minimizes thermal displacement during continuous operation at high speed.



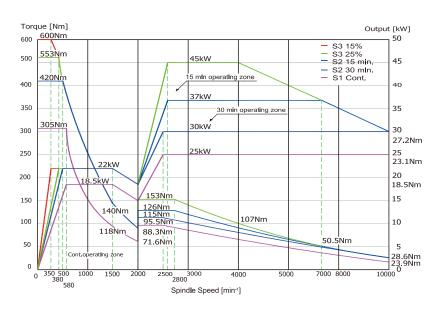
#### **Cooled spindle motor seat**

The motor seat is equipped with a cooling design that isolates the heat generated by the spindle motor and reduces thermal displacement.

102 HMX Series Spindle

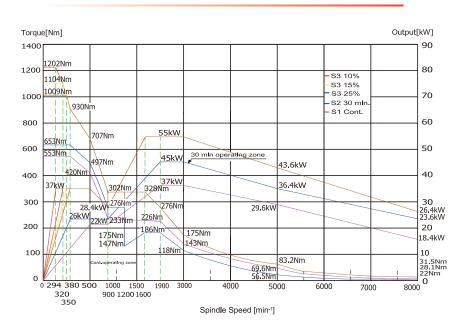


## Spindle Power - Torque Curve



#### 10,000rpm Direct drive spindle (ST)

25/45 kW Power (Cont./Max.)
305/600 N.m Torque (Cont./Max.)



#### 8,000rpm Direct drive spindle (OP)

37/55 kW Power (Cont./Max.)
553/1202 N.m Torque (Cont./Max.)



HMX Series
Feed Axes





All axes are equipped with LM roller guideway. It features higher load capacity and greater rigidity even at high acceleration.

#### **HMX630**

50/50/50

**m/min** Rapid traverse rate (X/Y/Z-axis)

#### TSUBAKI high precision ball screw

HMX series are equipped with high precision ball screws featuring high load capacity while also providing high durability and rigidity. Oversize Ø50 mm ballscrews provide rigidity and accuracy during heavy cutting.

#### **HMX630**


0.7G/1G/0.9G

Feed axis acceleration/deceleration (X/Y/Z-axis)

# Thermal stability on ballscrews, bearings and Y-axis motor seat

Precision of the drive systems are achieved by using core-cooled ballscrew (TSUBAKI®). Speed and accuracy are enhanced with the cooled servo motor seat, ballscrew nut and bearings which minimizes thermal error of ballscrews.





# HMX Series Automatic Tool Changer



#### **ATC**

The servo driven ATC ensures fast and reliable tool change. Tool change time is optimized to reduce non-cutting time. Diverse solution is tailored to your need and realized by programmable ATC speed. Lower speed is for heavy tools, special over size boring tools and probe for workpiece measurement.

#### **HMX630**

2.5 Sec
Tool change time (T-T)

**Tool to tool time** 

Tool change time (C-C)

**Chip to chip time** 



#### **HMX630 tool storage capacity**

The tool magazine can store up to 60 tools as standard and up to maximum 120 as option. Servo driven magazine ensures fast and reliable tool indexing. Magazine indexing is also available at high/low speed.



# **Superior cutting performance**

#### **HMX630**



		Face milling	
Removal rate	4,800cc/min	272cc/min	810cc/min
Material	Aluminum 6061	Steel (S45C)	Steel (S45C)
Spindle speed	10,000rpm	10,000rpm	10,000rpm
Tool diameter	Ф100mm x 7T	Ф160mm x 8T	Ф125mm x 8Т
Feed rate	12,000mm/min	256mm/min	3,240mm/min
Cut width/depth	80mm/ 5.0mm	125mm/ 8.5mm	100mm/ 2.5mm



Material Steel (S45C)
Spindle speed 58rpm
Tool diameter M56 x 5.5P
Feed rate 319mm/min

Rigid tapping



Steel (S45C) 750rpm Φ80mm x 2T 188.4mm/min

Drilling

# Tool specifications

# With adjacent tool(s) max. tool diameter 25 kg 23.6"(600 mm)

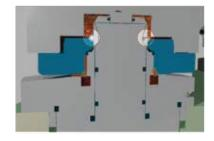
# Without adjacent tool(s) max. tool diameter 25 kg 17.3"(440 mm) 23.6"(600 mm)

#### **High accuracy pallet clamping system**

Repeated accuracy of  $3\mu m$  is achieved by 4 cones. System is equipped with air blower to remove chips from the seating surface.



In addition, the pallet clamping system is equipped with air sensors that ensures the pallet is securely seated and accurately positioned.



Pallets are mechanically clamped by a ball locking system which generates a powerful 6,400kgf clamping force.






#### **High speed servo driven APC system**


Thanks to the servo driven APC, it provides fast and accurate pallet change to achieve high productivity.

The HMX series are as flexible as needed for two different size tables, which can be installed in one machine.



#### **Pallet changing time**

Other machine 20s 25% reduction 20s 25% reduction




#### **Maximum workpiece size**

Maximum workpiece size (Wd x Wh)

**HMX630** Φ 1000 x 1300mm

#### Maximum workpiece weight

HMX630 1200kg



#### Rigid cutting with shorter tool

The distance between spindle nose to the center of the pallet is minimized to 50mm. With this design, tool rigidity for heavy-duty machining can be increased. In addition, Z-axis displacement at high speed cutting will be minimized.



#### One-piece casting APC system option

The base of 6 APC expansion unit is made of integrated one-piece casting, providing superior stability and rigidity.



1°standard / 0.001 °option

B-axes indexing angle

#### **High precision indexing**


1° index table as standard and 0.001° as option apply high precision coupling for accurate indexing.



#### Flexible APC systems option

HMX offers 2 pallets as standard and flexible APC 6-station pallet pool as option. The system is design for small quantity batch production under a scheduled operation, achieving the optimal productivity.






APC system achieves higher accuracy and minimizes the heat with a servo motor driven rotatory index.

Identification system is integrated in each APC 6-station pallet. Each pallet can call its own part program, work coordinates and tool offsets. Up to 99 identification numbers can be set up, providing a high level of automation.

# **APC & Pallet**

17 User Convenience

The HMX series are built ergonomically for operators, simple operating and uncomplicated maintenance.



#### **Optimal Ergonomic Design**

Large door opening to the working area gives the operator impressive freedom and handling space.

HMX630 11

1140 mm width of the do

#### **Convenient Swivel Operation Panel**


The operation panel can swivel 90°, and the height is designed from the operator's viewpoint.

HMX Series
User Convenience



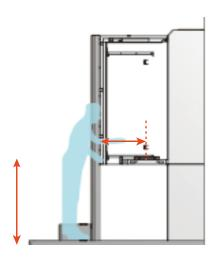
#### **Powerful Shower Coolant**

14 nozzles in the working envelope can flush the chips away perfectly.



# Minimum Interval Between Pallet and Operator

Perfect access distance and height to the working area facilitates faster set-up of workpieces and fixtures.



- Distance to the center of the pallet: 610mm
- Distance from floor surface to pallet surface:
   1,340mm
- Door opening: 1,140mm

#### **Effective Chip Removal Solutions**

High pressure coolant through spindle and other chip removal solutions help wash away chips from hole drilling, tapping and other machining in the cavity. In addition, machining points can be cooled and extend the life of the tool.





30 bar coolant through spindle

6 spindle coolant nozzles






Spindle air blast

Spindle air blast (tool changing)

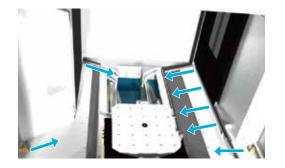
#### **Z-axis Central Chip Disposal**

Chip removal efficiency is greatly enhanced thanks to the belt type chip conveyor which is located at center of the base.



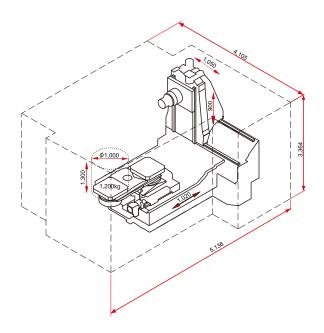
#### **Flush Coolant System**

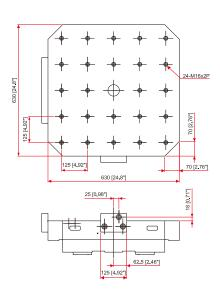
It flushes all cutting chips towards the central chip disposal.



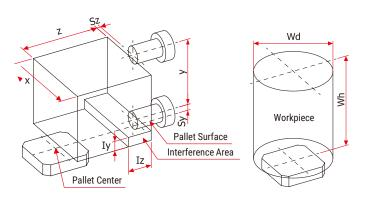
### Table Dimension

Unit : mm [inch]





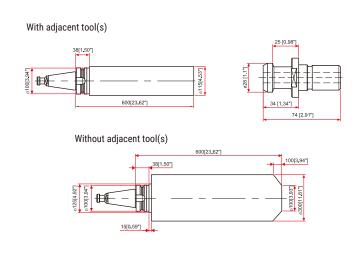
## **Working Area**



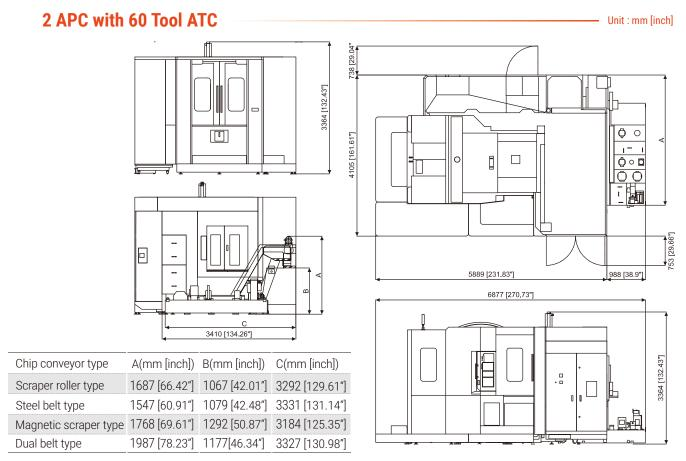
Item	Spindle	10,000rpm	8,000rpm	
У	Y-axes Travel	900mm [35.4"]	880mm [34.6"]	
Χ	X-axes Travel	1050mm [41.3"]		
Z	Z-axes Travel	1020mm [40.2"]		
Sz	Spindle Nose to Pallet Center	50mm [2.0"]		
Sy	Spindle Center to Pallet Surface	80mm [3.1"]	100mm [3.9"]	
ly	Y-axes Interference	210mm [8.3"]	260mm [10.2"]	
lz	Z-axes Interference	315mm [12.4"]		
Wh	Max. Workpiece Height	1300mm [51.2"]		
Wd	Max. Workpiece Diameter	1000mm [39.4"]		

# | Tool Shank

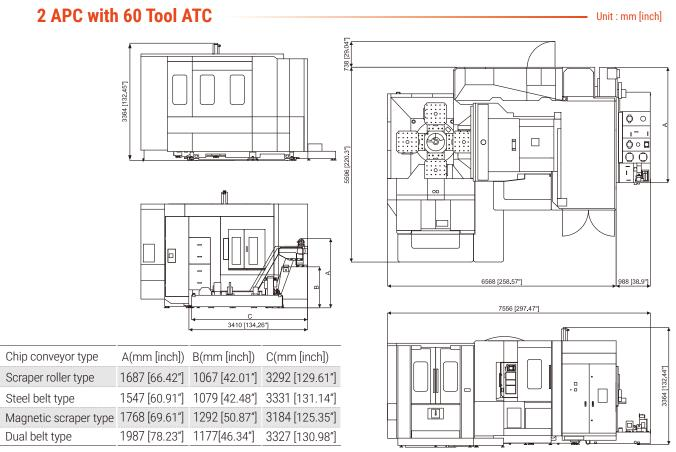
Tool Restriction	BBT	CAT	DIN	
Max. Tool Diameter	Ф115mm [4.53"]			
Max. Tool Length	600mm [23.62"]			
Max. Tool Weight	25kg [55lb]			
Max. Tool Diameter (no adjacent tools)	Ф300mm [11.81"]			
Pull Studs	JIS50P M24x3P	DIN 69872(UNC) 1"-8UNC	DIN69872 M24x3P	







A= Height of chip conveyor; B= Height of chip outlet; C= Width of coolant tank and chip conveyor



# **Machine Specification**

# | Standard & Optional

●: Standard ○: Option x : Non Applicable

		Spindle		HMX630
		10,000rpm 8,000rpm		•
		<u>8,0001pm</u>		0
<b>Travel</b>	HMX630	ATC		
Z/Y/Z-axis	1,050 / 900 / 1,020mm	ATO Federation	60T	•
pindle center to pallet surface	80 - 980mm	ATC Extention	120T	0
pindle nose to pallet center	50 - 1,070mm	Tool Shank Type	BBT50	•
Pallet top height (from the floor)	1,330mm		CAT50	
able able				
able Size	630 × 630mm	Table, APC & Pallet		
Vorkpiece max. size	1,000mm	APC	2 APC 6 APC	•
Nax. load	1,200kg	Pallet Size	630mm x 630mm	•
Configuration	M16 × 30L, P=120mm		1°	•
Min. Indexing degree [OP]	1° [0.001°]	B Axis Table	0.001°	0
ndexing speed [OP]	2.2sec/90° [2.0sec/90°]			
3-axis clamping torque	49,000Nm	Coolant System		
Pallet clamping system	Mechanical Lock	·	30bar	•
Pallet clamping force	16kN x 4 cones	Spindle Through Coolant	70bar	0
Spindle		Spindle Air Blast		•
Spindle speed	20 ~ 10,000rpm	Spindle Thermal Compensation Cutting Air Blast		
Spinale speed Spindle rated torque	20 ~ 10,000rpm 600Nm (15% ED) / 420Nm (15 min.)	Coolant Shower (14 Nozzles)		•
Spindle acceleration/deceleration	5.5sec	Chiller for Coolant Tank		0
pindle acceleration/deceleration	ISO 7/24 Taper NT No. 50			
hrough spindle coolant	3.0Mpa	Chip Disposal		
	F.		Ctool Dolt Time	
eed			Steel Belt Type Scraper Type	0
Rapid feed (X/Y/Z)	50,000mm/min	Dual Chip Augers	Magnetic Scraper Type	0
Cutting feed (X/Y/Z)	1~50,000mm/min		Dual Belt Roller Type	0
able rotating speed	Parkson: 16.6rpm / Tsudakoma: 22.2rpm	Coolant Tank		•
Guide ways (X/Y/Z)	Roller ways	Full Chip Enclosure		•
Acceleration (X/Y/Z)	0.7G / 1.0G / 0.9G	Enclosed guideway covers Chip conveyor		
Ballscrews size	Ø50mm			
ATC				
Type of tool shank [OP]	BBT50 [CAT50]	Feed Axes		
Type of pull-stud [OP]	JIS [CAT50]	Linear Scales (X/Y/Z/B)		0
Number of tools	60	·····		
Max. tool diameter	Ø115 / 300mm	Electric Device		
Max. tool length	600mm	3-Color Signal light		•
Adjacent pots full/empty)		Working Light		•
Max. tool weight	25kg	Sealed Electric Cabinet Heat Exchanger for Electric Cabinet		•
Tool selection system	Random	A/C for Heat Exchanger of Electric		0
Tool to tool Chip to Chip	2.5sec [3.5sec, heavy tool] 5.8sec [6.8sec, heavy tool]	7 ( 0 for Fleat Exchanger of Electric		·
Ship to Chip	J.OSEC [U.OSEC, HEAVY (UUI)			
APC		Measuring Device		
Number of pallets [OP]	2 [6]	Coolant Tank Detection Laser Tool Measurement		0
Pallet change system	Rotation	Laser 1001 Measurement Tool Breakage Detection		0
APC exchange rotating time	15sec	Workpiece Measurement		0
Motors		Tool Measurement		0
Spindle motor	45/37kW			
eed axes motors (X/Y/Z/B)	5.5/5.0/5.5/4.0kW	Environment		
Lubrication pump motor	3.3/3.0/3.3/4.0KW	Oil Skimmer		•
Spindle coolant pump	1.62kW	Oil Mist Collector		0
Through spindle coolant pump	2.03kW			
Chips flush (base) coolant pump	2.24kW	Fixture & Automation		
Overhead shower flush coolant pump	2.35kW	Hydraulic Overhead Arms for Fixtures		0
Hydraulic pump	2.23kW	Air Sealing Detection for Fixture Hydraulic Thru Pallet for Fixtures		0
Spindle oil chiller	5.40kW	— Additional Hydraulic Thru Pallet		0
Supply		Automatic Pallet Indexing at Loading	g Zone	0
Electric voltage	200 ~ 230V			
Electric voltage	200 ~ 230V 70kVA	Safety Device		
Air pressure	0.6Mpa	Safety Door		•
vir volume	660L/min			
		Control		
Fank		Fanuc 0iF-Plus (15" Color LCD with i	HMI)	•
Hydraulic unit tank	60L		,	
ubrication unit tank	1,000L	ETC		
Coolant tank	3.0L	Leveling Block and Screws		•
Size		Maintenance Tools		
	6,877 × 4,105 × 3,364mm	— Manuals		•
Apphing dimension (L.M.J.)	D A / / X 4 I I I D X 3 3 D 4 M M	Window Chinner		0
		Window Spinner		
Machine dimension (L×W×H) Required floor space (L×W×H) Machine weight	7,677 x 5,595 x 3,364mm 18,200kg	Automatic power on/off and warm-u within 7 days	ир	•



